# Ch 1. You Are The Driver



The Highway Transportation System

## H.T.S

- When you drive, you become part of the...
- Highway Transportation System.
- The H.T.S has 3 parts.
- People
- Vehicles
- Roadways







## **People**

- Roadway users
- Walking, running, driving or riding in a vehicle.












#### **Vehicles**

- There is a wide range of vehicles.
- Small with little protection
- Large trucks weighing many tons










### Roadways

- Vary from dirt roads to gravel roads,
- To expressways and everything in-between.
- Some roads are flat,
- Some are hilly,
- Some have sharp turns.









#### H.T.S

Purpose of Highway Transportation System?

To move people and cargo from one place to another in

a safe, efficient, and economical manner.









- 1. Federal Government- establish traffic-safety guidelines.
- 2. Federal, state and local government agencies help regulate the H.T.S.
- 3. Federal, state and local governments enforce the guidelines.
- 4. Courts decide if you are guilty or innocent.








## **Your Driving Task**

- All the skilled actions a person must take to drive safely.
- Includes social
- Physical and
- Mental skills required to drive.







## **Your Driving Task**

- Social- interacting and cooperating with others.
- Physical- the more you practice = the better you will become.
- Mental- decision making
- Safe, low-risk driving is a mental task.

#### The IPDE Process

- The IPDE Process is a process of seeing, thinking and responding.
- The four steps are:
- Identify
- Predict
- Decide
- Execute

# IPDE Strategy

#### Remember!

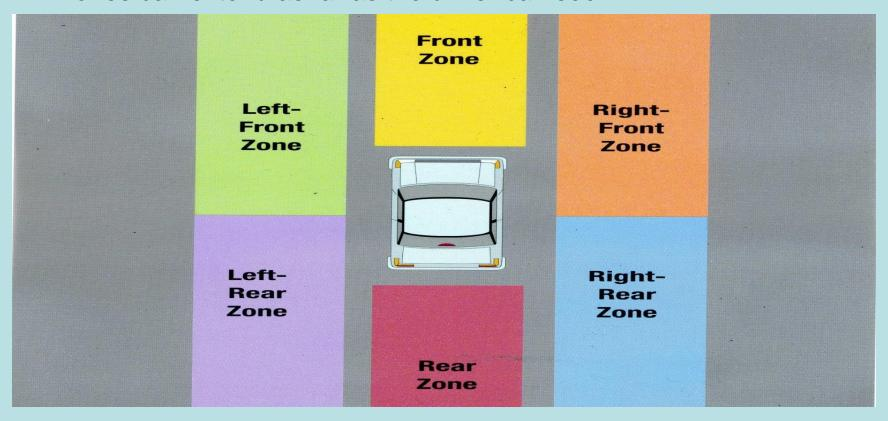
- Drive defensive to protect yourself and others from...
- Dangerous /unexpected changes in your driving environment.
- DON'T ASSUME OTHERS WILL DO THE RIGHT THING!!!

**Defensive Driving** 



## **Zone Control System**

- A method for managing the space around your vehicle.
- 6 zones Around your vehicle
- Zones are the width of a lane
- Zones can extend as far as the driver can see.



## **Your Driving Responsibilities**

- Driving is a privilege not a right.
- Based on the assumption that you will be a responsible driver.
- Obey all traffic laws.

Have a good attitude – avoid road rage, showing off, and

negative peer pressure.





## **Your Driving Responsibilities**

- Attitude- will guide you as you manage your relationships with others.
- learn safe-driving habits.
- Your mad or bad mood reflects on your driving.

#### **Breakdowns in the H.T.S**

- Occur when any part of the system does not work well.
- Your driving ability = major factor in helping you avoid being part of the breakdowns.
- Causes...
- Breaking the law
- Not wearing safety belts
- Not slowing down in adverse weather conditions
- · Operating a defective car
- Following other vehicles to close
- Driving after drinking or using drugs
- Driving while tired.
- Traffic etc..
- Major causes of collisions = DRIVER ERROR!

#### **Breakdowns in the HTS**

- Difference between Collision or Accident?
- Accident implies that something happened by chance.
- Most collisions could be prevented.
- 90 to 95% of collisions = **Driver Error**.



#### **Breakdowns in the H.T.S**

#1 cause of collisions are driver inexperience

#1 cause of deaths for people 16-25 years of age = motor

vehicle collisions.





## **Financial Responsibility**

- Fuel costs
- Maintenance
- Insurance
- You are financially responsible by law for any damage or injuries that you cause.





## Graduated Driver Licensing Program

- Requires young drivers to progress through a series of licensing stages.
- 1. Learner's Permit Stage.
- 2.Intermediate License Stage.
- 3.Full Privilege Licensing stage.
- Learning to drive is a continuous process.
- Good drivers never stop learning.